

Internet safety

Patricia Ndlovu Sibusiso Khumalo






We use the internet for learning, playing games, finding information, shopping, and communicating.

But the internet can be a dangerous place for children.

This is because there are people who use the internet for bad reasons.



Some bad people using the internet are:

- Identity thieves who steal personal details and use them for crime.
- Cyberbullies who harass, embarrass, or humiliate others.
- Online groomers who form relationships with children on the internet, with the aim of abuse.



To stay safe from thieves, never share this personal information on the internet:


- · Your real name.
- Phone numbers.
- ID number.
- · Home address.
- Details about your family.
- Where you go to school.



A cyberbully is someone who:

- Shares and posts negative content about you.
- Is unkind to you.
- Is on social media, in chat rooms, game rooms and in emails.

Tell someone you trust if you are worried about a bully.



Online groomers try to:

- Find out everything about you.
- Develop a trusting relationship with you.
- Seem good, kind, and caring.
- Ask for a photo of you.
- Persuade you to do harmful things.

Be careful of anyone you don't know.



Not only do we find bad people on the internet. There is also bad information.

Do not believe everything you read on the internet is true!


Ask a parent or teacher to help you check if information on the internet is true or false.



As you work on the internet:

- Be responsible.
- Be respectful.
- Be alert.

If you do all this, you will be safe on the internet. If you feel unsafe, check with your parent or teacher.



Think carefully before you post anything on the internet! When you share information, you are responsible for what you share.


Pictures you post or things you say can be used against you (or your family).

The internet never forgets what you post, even if you delete it.



Respect yourself and other internet users by what you say, what you post, and what you do.

Never feel ashamed to tell your parents about anything that happens on the internet, or about anyone you meet online.



Always be alert when you are on the internet. Not everyone who seems to be your friend, is your friend.

Use the information in this book to guide you to stay safe on the internet.

—Questions

- Name two things you can do on the internet.
- 2. Name three types of people who do bad things on the internet.
- 3. Why is it important to ask an adult to help you when working on the internet?
- 4. Write down two things you should not share on the internet.
- 5. What should you do when you feel unsafe on the internet?
- 6. Explain any two types of information from the internet that may be bad for you.
- 7. Not everyone who seems to be your friend, is your friend! What does this mean?
- 8. How do you check if the information you read on the internet is true?

This book is one in a series of four books introducing topics in computer technology.

The storybook was created for the Zenex Ulwazi Lwethu reading materials project in 2021.



Ulwazi Lwethu is a Zenex Foundation funded and initiated project to develop a series of graded and leisure African language readers and teacher support materials. This project is targeted at teaching and supporting learners in the Foundation Phase to improve their home language reading and understanding. The readers have been originated in nine African languages in collaboration with Molteno Institute for Language and Literacies, Nelson Mandela Institute for Education and Rural Development, Room to Read South Africa, and Saide. All resources are developed as Open Education Resources (OER).









The Ulwazi Lwethu readers and storybooks have been quality assured and approved by DBE.

Your attribution should include the following:

Title: Internet safety
Author/s: Patricia Ndlovu
Translator/s: Patricia Ndlovu
Illustrator/s: Sibusiso Khumalo
Assurer/s: African Storybook

Language: English

© Zenex Foundation - Saide 2025 (Updated Edition)

CC BY includes the following elements:

BY () - Credit must be given to the creator





